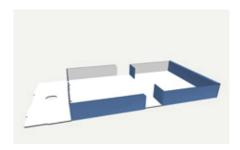
## **Archival Clamshell Box**Assembly Instructions



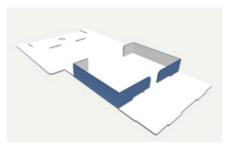




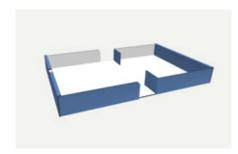
1. Place the box flat on a sturdy, clean, surface with the white inner side facing up.



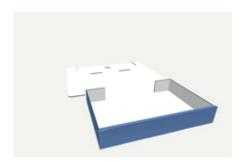
**4.** Again, following the pre-formed folds, fold the sides of the lid section upward



**2.** Following the pre-formed folds, fold the sides upward.



**5.** Fold the front of the lid section over the two supporting flaps and locate self-locking tabs into the pre-cut slits.



**3.** Fold the box front over the two supporting flaps and locate self-locking tabs into the pre-cut slits.



**6.** The completed box may initially be slightly stiff to operate, however the folds will relax with use.